

| | ORIGINAL Quartz Deck with Seam | GRAND LUXURY One Piece Quartz Deck |
|---------------------|-----------------------------------|---------------------------------------|
| THERMOMASSEUR® BATH | \$ | \$ |
| TUB | \$ | \$ |

| THERMOMASSEUR (TMU) | |
|--------------------------------|----------|
| Jets | 40 |
| 1 heated backrest | included |
| MiaPlus® Control (uninstalled) | included |
| Geysair [®] | included |
| AromaCloud [®] | N/A |
| Chromatherapy | \$ |

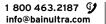
| TUB no therapy | |
|-----------------|-----------------------|
| Chromatherapy | \$ |
| WarmTouchShell® | \$ |
| DOT control | included with therapy |

| DOT control | included with therapy | | | |
|--|-----------------------|-----------------------------|---------------|--|
| FEATURES | | | | |
| Installation | | Drop-in or Alco | ve (3 walls) | |
| No. of bathers | * | Imp. gallons | 40 | |
| US gallons | 48 | Integrated waste & overflow | inst. & incl. | |
| INTEGRATED WASTE & OVERFLOW | | | | |
| Chrome, White | | | | |
| Brass, Brushed Nickel, Polished Nickel | | | | |
| COLOR (INNER SHELL) |) DECK | COLOR | | |
| Standard | Standa | Noka let Lago | | |

| OPTIONAL UPCHARGE APPLICABLE | | | | |
|---|------------------------|----------------|----------------------|--------------------|
| FINISH (IN | NER SHELL) | | | |
| UltraVelour M | latte Finish (White (| Only) | | \$ |
| QUARTZ C | OLOR | | | |
| Optional colo Quasar Pial Light Gre | tra Emperadoro | Tuscan Dawn | Statuario Maximus | \$ |
| QUARTZ SI | KIRT | | | MONARCH SKIRT 6018 |
| Quartz Skirt (| Color | | | \$ |
| CONTROL | (TMU ONLY) | | | |
| MiaMulti®(un | installed) | | | \$ |
| WASTE & O | VERFLOW (16" | ' X 35") | | |
| Chrome | | | | \$ |
| White | | | | \$ |
| Brass | | \$ | | |
| Brushed nicke | el, Polished nickel & | Oil-rubbe | d bronze | \$ |
| TILE FLAN | IGE (specify left or r | ight) | | |
| Ordered with | bath, uninstalled | | | \$ |
| Factory instal | led | | | \$ |
| V17 | | | | |



DON'T FORGET THAT THIS MODEL IS AVAILABLE IN **WHITE ONLY WITH CHOICE OF DECK COLOR**. DON'T FORGET TO SPECIFY **THE FINISH OF THE INTEGRATED WASTE & OVERFLOW**.



MONARCH 6037L 60" X 37" X 20"

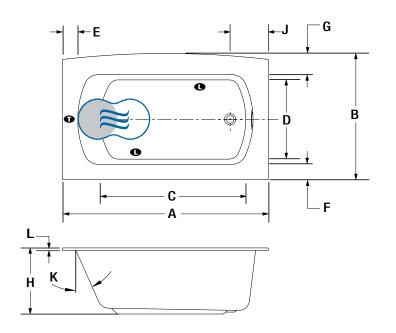
ACCESSORIES (OPTIONAL)

OTHER Control cannot be installed on the quartz deck.

TOTAL PRICE

\$

DROP-IN/ALCOVE INSTALLATION

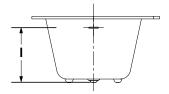


| LETTER | DESCRIPTION | MEASURE |
|--------|---|---------|
| A | Total length | 60" |
| В | Total width | 36 3/4" |
| С | Bathing well length (at height of jets) | 42 3/8" |
| D | Bathing well width (at height of jets) | 22 3/4" |
| E | Deck width (backrest) | 4 5/8" |
| F | Deck width (straight side) | 4 5/8" |
| G | Deck width (curved side) | 6 3/8" |
| Н | Tub height | 19 7/8" |
| I | Height from waste to center of overflow | 15 3/8" |
| J | Outside edge to center waste | 11 1/8" |
| K | Slope of backrest | 24° |
| L | Quartz deck height | 3/4'' |

Indicates turbine position (TMU)

Indicates LED light position

Indicates heated backrest (TMU)



TECHNICAL SPECIFICATIONS

| Hot water supply required | Should be 70% of water capacity of tub or greater. |
|---------------------------|---|
| Turbine | Access to the pump must be at least 18" X 22". Standard connection is 20 A. 120 V, 60 hz , dedicated line with a Ground-Fault Circuit Interrupter (GFCI). For any additional option , a second line is needed 15 A. 120 V, 60 hz , dedicated line with a GFCI. |

Our products must be installed by certified professionals only and according to our Owner's Manual as well as federal, provincial/state and local building codes and regulations (www.bainultra.com/documentation/documentation).

| Approx. shipping weight | 245 lbs |
|-------------------------|---------|
| Turbine power | 600 W |
| Air heater | 600 W |

| WARRANTY | |
|-----------------------|----------|
| Controls-LED-Geysair* | 5 years |
| Quartz Deck* | 15 years |
| Bath & turbine* | 20 years |

*Some restrictions apply | www.bainultra.com/warranty





The specifications shown indicate the outer edge dimension and the inside bathing capacity dimension measured at air jets' height. The manufacturer accepts a 1/4" [0.64 cm] variance. There are variations on each product and specifications are subject to change as we improve upon our product as required. The dimensions needed for site preparation and structure building will differ. BainUltra® assumes no responsibility for preparatory work done prior to the product being on site.