
# PRODUCT SHEET OPALIA 6839 OBLIQUE ELLIPSE - RIGHT 68" x 39" x 25"



THERMOMASSEUR® BATH	\$
THERMASENS® BATH	\$
TUB	\$

THERMOMASSEUR (TMU)	
Jets	35
1 heated backrest	included
MiaPlus® Control (uninstalled)	included
Geysair®	included
AromaCloud®	\$
Chromatherapy - 3 LED	\$
2 <sup>nd</sup> heated backrest	\$

THERMASENS (TMSU	)	TUB
AromaCloud®	included	\$
Chromatherapy - 3 LED	included	\$
WarmTouchShell®	included	\$
DOT control	included	included with therapy
2 <sup>nd</sup> WarmTouchShell®	\$	\$

FEATURES			
Installation		Fr	eestanding
No. of bathers	<b>*</b> *	Imp. gallons	42
US gallons	51	Integrated waste & overflow	inst. & incl.
INTEGRATED WASTE & OVERFLOW			
Chrome, White			
Brass, Brushed Nickel, Polis	hed Nickel		

COLOR Standard White

OPTIONAL UPCHARGE APPLICABLE	
FINISH	
UltraVelour Matte Finish (White Only)	\$
CONTROL (TMU ONLY)	
MiaMulti® (uninstalled)	\$

DON'T FORGET THAT THIS MODEL IS AVAILABLE IN WHITE ONLY. ÷

## DON'T FORGET TO SPECIFY THE FINISH OF THE INTEGRATED WASTE & OVERFLOW.



1 800 463.2187 🔮 info@bainultra.com

From 8 a.m. to 8 p.m. Monday to Thursday (EST) From 8 a.m. to 5 p.m. on Friday (EST)

# OPALIA 6839 OBLIQUE ELLIPSE - RIGHT 68" X 39" X 25"

ACCESSORIES	(OPTIONAL)
ACCESSORIES	(OI HONAL)

CUTTING TEMPLATE

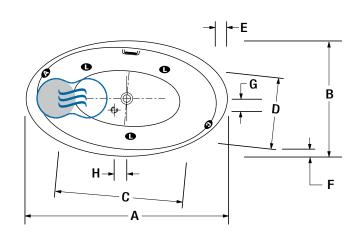
#90000073

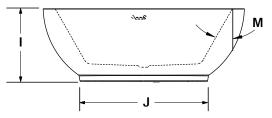
- Faucet must be freestanding or wall-mounted. OTHERS - The turbine must be remotely installed.

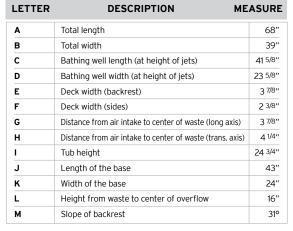
\$

TOTAL PRICE

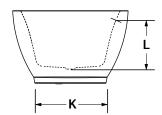
FREESTANDING INSTALLATION







Indicates turbine position (TMU) Indicates WarmTouchShell position (TUB) Indicates LED light position Indicates heated backrest (TMU)



# **TECHNICAL SPECIFICATIONS**

Hot water supply required	Should be 70% of water capacity of tub or greater.
Turbine	Access to the pump must be at least 18" X 22". <b>Standard connection is 20 A. 120 V, 60 hz</b> , dedicated line with a Ground-Fault Circuit Interrupter (GFCI). <b>For any additional option</b> , <b>a second line is needed 15 A. 120 V, 60 hz</b> , dedicated line with a GFCI.

Our products must be installed by certified professionals only and according to our Owner's Manual as well as federal, provincial/state and local building codes and regulations (www.bainultra.com/documentation/documentation).

Approx. shipping weight	230 lbs
Turbine power	600 W
Air heater	600 W

# WARRANTY

Controls-LED-Geysair*	5 years
Bath & turbine*	20 years

Some restrictions apply | www.bainultra.com/warranty

The specifications shown indicate the outer edge dimension and the inside bathing capacity dimension measured at air jets' height. The manufacturer accepts a 1/4" [0.64 cm] variance. There are variations on each product and specifications are subject to change as we improve upon our product as required. The dimensions needed for site preparation and structure building will differ. BainUltra® assumes no responsibility for preparatory work done prior to the product being on site.

