
## PRODUCT SHEET ORIGAMI 7242 ORIGINAL SERIES 72" X 42" X 22"



THERMASENS™ BATH	\$
<b>TUB</b> no therapy	\$
THERMOMASSEUR (TMU)	
Jets	44
1 heated backrest	included
MiaPlus® Control	included
Geysair®	included
AromaCloud®	\$
Chromatherapy - 3 LED	\$
2 <sup>nd</sup> heated backrest (advanced technology)	\$

\$

THERMASENS (TMSU	)	TUB
AromaCloud®	included	\$
Chromatherapy - 3 LED	included	\$
WarmTouchShell®	included	\$
DOT control	included	included with therapy
2 <sup>nd</sup> WarmTouchShell®	\$	\$

FEATURES			
Installation	Drop-in, Alcove (3 walls) 2" lip & Undermount 2" lip		
No. of bathers	<b>*</b> *	Imp. gallons	60
US gallons	72		

OPTIONAL UPCHARGE AP	PLICABLE		
COLOR			
Standard White Biscuit			
Optional Sandbar Gray		\$	
FINISH			
UltraVelour Matte Finish (White Only) \$		\$	
CONTROL (TMU ONLY)			
MiaMulti®	\$		
SKIRT (2" LIP ONLY)	MULTIFIT SJ-1		
Skirt	\$	\$	
Optional color	\$	\$	
WASTE & OVERFLOW	16″ x 35″	INTEGRATED WASTE & OVERFLOW	
White, Biscuit	\$	\$	
Chrome	\$	\$	
Brass	\$	\$	
Brushed & Polished nickel	\$ \$		
Oil-rubbed bronze	\$ N/A		
TILE FLANGE WITH 2" LIF	<b>ONLY</b> (specify fro	ont or back)	
Ordered with bath, uninstalled \$		\$	
Factory-installed \$		\$	
DON'T FORGET TO INDICATE THE DE	CK HEIGHT (1/2", 2" OR 5	"). SPECIFY WASTE POSITION.	

DON'T FORGET TO INDICATE THE DECK HEIGHT (1/2", 2" OR 5"). SPECIFY WASTE POSITIC

BainUltra The quest for your wellness• www.bainultra.com

1 800 463.2187 **9** info@bainultra.com

Slim Deck 1/2"

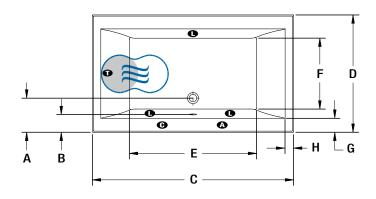
THERMOMASSEUR® BATH

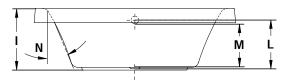
YFrom 8 a.m. to 8 p.m. Monday to Thursday (EST)From 8 a.m. to 5 p.m. on Friday (EST)

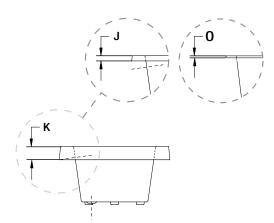
# ORIGAMI 7242 ORIGINAL SERIES 72" X 42" X 22"

ACCESSORIES (OPTIONAL)			
CUTTING TEMPLATE	# 90000035	OTHER	Optional tile flange with 2" lip height only (specify front or back).
		TOTAL PRICE	\$

#### ALCOVE/DROP-IN/UNDERMOUNT INSTALLATION







LETTER	DESCRIPTION	MEASURE
Α	Outside edge to center drain	12 1/4"
в	Outside edge to overflow	5 3/8"
С	Total length (with 1/2" deck height) Total length (with 2" deck height) Total length (with 5" deck height)	71 1/4'' 71 5/8'' 72 1/8''
D	Total width (with 1/2" deck height) Total width (with 2" deck height) Total width (with 5" deck height)	41 1/4'' 41 5/8'' 42 1/8''
Е	Bathing well length	45"
F	Bathing well width	26 1/4''
G	Deck width	5 3/8"
н	Deck width at backrest end	3"
I	Height from bottom of tub to top deck	22"
J	Height from bottom of lip to top deck	2"
к	Height from bottom of lip to top deck	5"
L	Height from drain to center of overflow	17 1/8"
м	Maximum water level	16"
N	Slope of backrest	24°
0	Height from bottom of lip to top deck	1/2''

Indicates turbine position (TMU)

Indicates heated backrest (TMU)

Indicates LED light position Indicates control position when factory-installed (≈)Indicates WarmTouchShell position (TMSU) (▲ Indicates AromaCloud position

When tiling flange is added, the AromaCloud will automatically be installed on the opposite side of the flange.

### **TECHNICAL SPECIFICATIONS**

Hot water supply required	Should be 70% of water capacity of tub or greater.	
Turbine	Access to the pump must be at least 18" X 22". <b>Standard connection is 20 A. 120 V, 60 hz</b> , dedicated line with a Ground-Fault Circuit Interrupter (GFCI). <b>For any additional option</b> , <b>a second line is needed 15 A. 120 V, 60 hz</b> , dedicated line with a GFCI. Air vent necessary: 2" X 4" minimum	

Our products must be installed by certified professionals only and according to our Owner's Manual as well as federal, provincial/state and local building codes and regulations (www.bainultra.com/documentation/documentation).

The specifications shown indicate the outer edge dimension and the inside bathing capacity dimension measured at air jets' height. The manufacturer accepts a 1/4'' [0.64 cm] variance. There are variations on each product and specifications are subject to change as we improve upon our product as required. The dimensions needed for site preparation and structure building will differ. BainUltra<sup>®</sup> assumes no responsibility for preparatory work done prior to the product being on site.

Approx. shipping weight	140 lbs
Turbine power	600 W
Air heater	700 W

#### WARRANTY

Controls-LED-Geysair*	5 years
Bath & turbine*	20 years

\*Some restrictions apply | www.bainultra.com/warranty

