

THERMOMASSEUR® BATH	\$
TUB	\$

THERMOMASSEUR (TMU)		
Jets	36	
1 heated backrest	included	
Mia® Control	included	
Geysair [®]	included	
AromaCloud®	\$	
Illuzio Chromatherapy NEW	\$	

TUB (soaker)	
AromaCloud®	\$
Illuzio Chromatherapy NEW	\$
WarmTouchShell®	\$
DOT control	included with therapy

FEATURES			
Installation type		Alc	ove (3 walls)
No. of bathers	*	Integrated tile flange	included
US gallons	35	and skirt with removable panel (specify right or left)	
Imp. gallons	29		

OPTIONAL UPCHARGE APPLICABLE	
COLOR	
Standard White Biscuit	
Optional Gray	\$
CONTROL (TMU ONLY)	
MiaPlus*	\$
MiaMulti®	\$
WASTE & OVERFLOW	16" X 35"
Chrome	\$
White, Biscuit	\$
Brass	\$
Brushed nickel, Polished nickel & Oil-rubbed bronze	\$

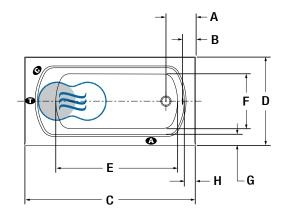


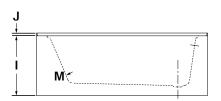


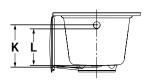
MERIDIAN DUO 60" X 31" X 21"

ACCESSORIES (OPTIONAL) INTEGRATED TILE FLANGE Included (specify right or left). OTHER Integrated skirt with removable panel. TOTAL PRICE \$

ALCOVE INSTALLATION







LETTER	DESCRIPTION	MEASURE
Α	Outside edge to center waste	10 3/8"
В	Outside edge to overflow	5 7/8"
С	Total length	60"
D	Total width	31"
E	Bathing well length	42 3/4"
F	Bathing well width	19 5/16"
G	Deck width	3 1/4"
Н	Deck width at waste end	4"
ı	Height from bottom of tub to top deck	21"
J	Tile flange height	1"
K	Height from waste to center of overflow	14 5/8"
L	Maximum water level	13"
М	Slope of backrest	23°

A AromaCloud position

Heated backrest (TMU)

• Control position when factory-installed (Mia or Dot)

WarmTouchShell position

Turbine position (TMU)

When tiling flange is added, the AromaCloud will automatically be installed on the opposite side of the flange.

TECHNICAL SPECIFICATIONS		
Hot water supply required	Should be 70% of water capacity of tub or greater.	
Turbine	Access to the pump must be at least 18" X 22". Standard connection is 20 A. 120 V, 60 hz , dedicated line with a Ground-Fault Circuit Interrupter (GFCI). For any additional option , a second line is needed 15 A. 120 V, 60 hz , dedicated line with a GFCI. Air vent necessary: 2" X 4" minimum	

Our products must be installed by certified professionals only and according to our Owner's Manual as well as federal, provincial/state and local building codes and regulations (www.bainultra.com/documentation/documentation).

The specifications shown indicate the outer edge dimension and the inside bathing capacity dimension measured at air jets' height. The manufacturer accepts a 1/4" [0.64 cm] variance. There are variations on each product and specifications are subject to change as we improve upon our product as required. The dimensions needed for site preparation and structure building will differ. BainUltra® assumes no responsibility for preparatory work done prior to the product being on site.

Approx. shipping weight	136 lbs
Turbine power	550 W
Air heater	600 W

WARRANTY		
Controls-LED-Geysair*	5 years	
Bath & turbine*	20 years	

*Some restrictions apply | www.bainultra.com/warranty



