

THERMOMASSEUR® BATH	\$
THERMASENS® BATH	\$
TUB no therapy	\$

THERMOMASSEUR (TMU)	
Jets	50
1 heated backrest	included
MiaPlus [®] Control	included
Geysair®	included
AromaCloud®	\$
Chromatherapy - 3 LED	\$

\$
\$
\$
included with therapy

FEATURES			
Installation	Drop-in, Alcove (3 walls) or Undermount*		
No. of bathers	•	Imp. gallons	58
US gallons	69		

COLOR			
Standard White Biscuit			
Optional Black Sandbar Gray		\$	
CONTROL (TMU ONLY)			
MiaMulti®		\$	
SKIRT	MULTIFIT	SJ-1	
Skirt	\$	\$	
Optional color	\$	\$	
WASTE & OVERFLOW	16″ X 3	35'	
Chrome		\$	
White, Biscuit		\$	
Brass		\$	
Brushed nickel, Polished nickel & Oil-rubbed bronze		\$	
TILE FLANGE (specify right	or left)		
Ordered with bath, uninstalled		\$	
Factory-installed		Ś	



PRO-MERIDIAN 60 72" X 36" X 20"

ACCESSORIES (OPTIONAL)

CUTTING TEMPLATE

90000013

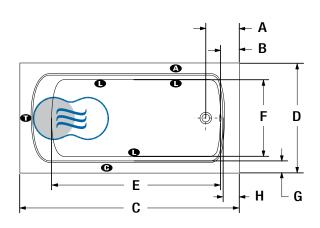
OTHERS

Optional tile flange (specify right or left). If ordered with an installed tile flange, the control will be shipped separately.

\$

TOTAL PRICE

ALCOVE/DROP-IN/UNDERMOUNT INSTALLATION



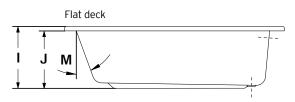
LETTER	DESCRIPTION	MEASURE
Α	Outside edge to center waste	9 5/8"
в	Outside edge to overflow	4 3/8"
с	Total length	71 3/4"
D	Total width	35 7/8''
E	Bathing well length	55 1/4"
F	Bathing well width	25 1/2"
G	Deck width	3 7/8''
н	Deck width at waste end	4 3/8"
I	Height from bottom of tub to top deck	20 1/8"
J	Height from bottom of tub to bottom of lip	18 3/4"
к	Height from waste to center of overflow	16"
L	Maximum water level	14 1/2"
М	Slope of backrest	23°

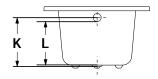
Indicates turbine position (TMU)

Indicates LED light position G Indicates control position when factory-installed

Indicates heated backrest (TMU) 🔊 Indicates WarmTouchShell position (TMSU)

When tiling flange is added, the AromaCloud will automatically be installed on the opposite side of the flang





TECHNICAL SPECIFICATIONS

Hot water supply required	Should be 70% of water capacity of tub or greater.
Turbine	Access to the pump must be at least 18" X 22". Standard connection is 20 A. 120 V, 60 hz , dedicated line with a Ground-Fault Circuit Interrupter (GFCI). For any additional option , a second line is needed 15 A. 120 V, 60 hz , dedicated line with a GFCI. Air vent necessary: 2" X 4" minimum

Our products must be installed by certified professionals only and according to our Owner's Manual as well as federal, provincial/state and local building codes and regulations (www.bainultra.com/documentation/documentation).

The specifications shown indicate the outer edge dimension and the inside bathing capacity dimension measured at air jets' height. The manufacturer accepts a 1/4'' [0.64 cm] variance. There are variations on each product and specifications are subject to change as we improve upon our product as required. The dimensions needed for site preparation and structure building will differ. BainUltra® assumes no responsibility for preparatory work done prior to the product being on site.

Approx. shipping weight	133 lbs
Turbine power	600 W
Air heater	700 W

WARRANTY

Controls-LED-Geysair*	5 years
Bath & turbine*	20 years

*Some restrictions apply | www.bainultra.com/warranty

