AMMA 6636

Amma takes its origin in the word "massage" as represented by two Chinese characters, AN and MO, meaning "calm through touch."

PRODUCT NO.

MODEL	ТМО	TUB
	BAMLRB00T-XX	BAMLRB00N-XX
THERMOMASSEUR (TMU) Hydro-thermo massage • Air jet system		\$7,680
Jets		49
1 heated backrest & headrest		Included
MiaPlus® Control		Included
BU-Touch Control Application BUTOUCH		\$430
Geysair®		Included
AromaCloud®* BAROMAC		\$490
AromaFlow*** BAROMAF	NEW	\$950
Illuzio Chromatherapy BC	CHRO6	\$925
TUB Soaker		\$4,790
AromaCloud®* BAROMAC		\$490

AromaCloud [®] * BAROMAC	\$490
AromaFlow*** BAROMAF NEW	\$950
Illuzio Chromatherapy BCHRO6	\$925
WarmTouchShell® BWTS	\$1,125
DOT control	Included with therapy

FEATURE	s				
Installation type			Drop-in & Alcove (3 walls)		
No. of bath	ners	•	Inverted V		1
US gallons		56	Armrests		2
Imp. gallor	IS	47	Grab bars (color match)		2
Raised sea	t	1			
STANDAR	D COLOR				
White 01	Biscuit 02				Included

OPTIONS (UPCHARGE APPLICABLE)

SKIRT	MULTIFIT BSMUL-XX	SJ-1 BSJ1-XX	
White 01, Biscuit 02	\$600	\$715	
CLEAR ACRYLIC GRAB BARS BGBG10-XX			
With Chrome 07 or Brushed Nickel 09 inserts		\$60	
TILE FLANGE (specify right or left)			
Ordered with bath (not installed) BTILEN		\$79	
Factory-installed. Right BTILER, Left BTILEL, Special installation BTILEO		\$155	
WASTE & OVERFLOW	16" x 35" BOVER16-XX	INTE- GRATED BOVERIN-XX	
Chrome 07	\$260	\$235	
White 01, Biscuit 02	\$290	\$235	
Brushed Nickel 09, Polished Nickel 10	\$400	\$235	
Oil-rubbed Bronze 11	\$400	N/A	
Matte Black 19, Satin Brass 18	N/A	\$355	
IF REQUIRED BY CONSTRUCTION CODE			
Brass waste & overflow kit** BDRCOB		\$240	
Brass waste kit** BDRCB		\$60	
16" x 35" Cable driven brass waste & overflow kit ${\ensuremath{BOVERBR}}$		\$240	

* The AromaCloud® is built into the deck (factory installed).
 ** When ordered with integrated waste & overflow.
 *** When ordering an AromaFlow, an Integrated waste & overflow is mandatory (Upcharge). Specify the finish of the waste.



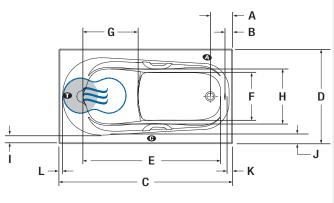


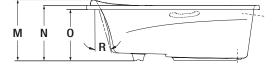


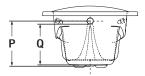


INSTALLATION

When tile flange is added, the AromaCloud® will automatically be installed on the opposite side of the flange.







LETTER	DESCRIPTION	MEASURE
А	Outside edge to center drain	8 1/2"
в	Outside edge to overflow	2 1/2"
с	Total length	66"
D	Total width	36"
E	Bathing well length	52 1/4"
F	Bathing well width at center zone	18"
G	Raised seat length	21"
н	Raised seat width	20 7/8"
I	Deck width (narrowest point)	3"
l	Deck width (widest point)	4 1/8"
к	Deck width at drain end	2 1/8"
L	Deck width at backrest end	1 3/8"
м	Total height to headrest	23 1/8"
N	Height from bottom of bath to top deck	21"
0	Height from bottom of bath to bottom of deck	19 1/2"
Р	Height from bottom of drain to center of overflow	17 1/8"
Q	Maximum water level (Waste & overflow 16" x 35") Maximum water level (Integrated waste & overflow) Maximum water level with AromaFlow	15 3/8" 16 3/8" 15 1/8"
R	Slope of backrest	18°

 AromaCloud[®] position
 Control position when factory-installed (Mia[®] or DOT)

Grab bar (included)

Turbine position (TMU)

 Indicates heated backrest (TMU)
 Indicates WarmTouchShell[®] position (TUB)

TECHNICAL SPECIFICATIONS

TECHNICAE SP	Leinearions		
Hot water supply required	The hot water supply should be 70% or more of the bath's total water capacity.	Approx. shipping weight	145 lb
supply required	Turbine Access to the pump must be at least 18" x 22". Standard connection is 20 A. 120 V, 60 Hz, dedicated line with a Ground-Fault Circuit Interrupter (GFCI). For any additional option, a second line is needed 15 A. 120 V, 60 Hz, dedicated line with a GFCI. Air vent necessary: 2" x 4" minimum.	Turbine power	550 W
Turbine		Air heater	600 W
		WARRANTY	
Others	 The Geysair[®] is located on the same side as the heated backrest. It must NOT be relocated. It must be connected to the hot water supply and be accessible (provide access). Optional tile flange (specify right or left). The water level will be lower when an AromaFlow is installed. 	Controls-LED-Geysair*	5 years
		Bath & turbine*	20 years
Our products must be installed by certified professionals only and according to our Owner's Manual as well as federal, provincial/state and local building codes and regulations (www.bainultra.com/dealers/dealer-documentation-and-catalog).		* Some restrictions apply www.bainultra.c	om/warranty

The specifications shown indicate the outer edge dimension and the inside bathing capacity dimension measured at air jets' height. The manufacturer accepts a 1/4" [0.64 cm] variance. There are variations on each product and specifications are subject to change as we improve upon our product as required. The dimensions needed for site preparation and structure building will differ. BainUltra[®] assumes no responsibility for preparatory work done prior to the product being on site.