
INUA 7240

72" x 40" x 23"

In Inuit spirituality Inua means "everything that lives." INUA is the universal soul that unites all things in nature.



DESCRIPTION		тми	TUB	
	Standard 1 1/2" deck	BINURD00T-XX	BINURD00N-XX	
	Slim deck 1/2"	BINURD10T-XX	BINURD10N-XX	

THERMOMASSEUR (TMU) Hydro-thermo massage • Air jet system	\$
Jets	58
1 heated backrest	Included
MiaPlus® Control	Included
BU-Touch Control Application BUTOUCH NEW	\$
Geysair®	Included
AromaCloud® BAROMAC	\$
Illuzio Chromatherapy BCHRO6	\$
2 nd heated backrest (WTS-1 zone) BSHB	\$

TUB Soaker	\$
AromaCloud® BAROMAC	\$
Illuzio Chromatherapy BCHRO6	\$
WarmTouchShell® BWTS	\$
DOT control	Included with therapy
2 nd WarmTouchShell® BWTS2	\$

FEATURES				
Installation type				Drop-in
No. of bathers	* *	Inverted V		2
US gallons	67	Armrests		4
Imp. gallons	56	Grab bars (co	olor match)	2
Raised seats	2	Comfort Cushion (specify color: Grey or Black)		2
STANDARD COLOR				
White 01 Biscuit 02				Included

FINISH	_	_
UltraVelour Matte Finish (White only) BVEL		
WASTE & OVERFLOW	16" x 35" BOVER16-XX	INTE- GRATED BOVERIN-X
Chrome 07	\$	\$
White 01, Biscuit 02	\$	\$
Brushed Nickel 09, Polished Nickel 10	\$	\$
Oil-rubbed Bronze 11	\$	N/A
Black Chrome 12, Matte Black 19, Satin Brass 18	N/A	\$
CLEAR ACRYLIC GRAB BARS BGBG10-XX		
With Chrome 07 or Brushed Nickel 09 inserts		\$
F REQUIRED BY CONSTRUCTION CODE		
Brass waste & overflow kit* BDRCOB		\$
Brass waste kit* BDRCB		\$
16" x 35" Cable driven brass waste & overflow kit BOVERBR-XX		\$

Don't forget to specify the deck height (1/2" or 1 1/2"). * When ordered with integrated waste & overflow.

TOTAL PRICE



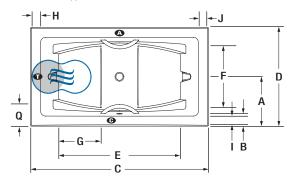


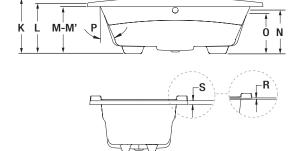


INUA 7240

INSTALLATION

(A) With the AromaCloud®, you must choose to install the control or the faucet on opposite side.





LETTER	DESCRIPTION	MEASURE
Α	Outside edge to center drain	20"
В	Outside edge to overflow	4 1/2"
С	Total length	72"
D	Total width	40"
E	Bathing well length	49 1/8"
F	Bathing well width at foot area	25 1/8"
G	Raised seat length	17 1/8"
н	Deck width at backrest end	4 5/8"
I	Deck width	4 5/8"
J	Deck width	4 5/8"
K	Height from bottom of bath to top deck	23"
L	Total height to headrest	21"
М	Height from bottom of bath to bottom of lip (std deck)	19 1/2"
M'	Height from bottom of bath to bottom of lip (slim deck)	20 1/2"
N	Height from drain to center of overflow	17 1/8"
0	Maximum water level	15 3/8"
P	Slope of backrests	24°
Q	Minimum spout reach	8 3/4"
R	Slim deck minimum height	1/2"
S	Standard deck minimum height	1 1/2"

- ⚠ AromaCloud® position
- Control position when factory-installed (Mia® or DOT)
- Turbine position (TMU)
- Indicates heated backrest (TMU)
- Indicates WarmTouchShell® position (TUB)

TECHNICAL SP	ECIFICATIONS		
Hot water supply required	Should be 70% of water capacity of TUB or greater.	Approx. ship	
supply required	Access to the pump must be at least 18" x 22". Standard connection is 20 A. 120 V, 60 hz , dedicated	Turbine pow	
Turbine	line with a Ground-Fault Circuit Interrupter (GFCI). For any additional option, a second line is	Air heater	
	needed 15 A. 120 V, 60 hz , dedicated line with a GFCI. Air vent necessary: 2" x 4" minimum.	WARRANTY	
Therapeutic Comfort Cushion		Controls-LED	
- INCLUDED	- Fully waterproof - Remarkably durable - Color available: Grey + Black	Bath & turbin	

Other The GEYSAIR must always be accessible and connected to the hot water supply (provide access).

Our products must be installed by certified professionals only and according to our Owner's Manual as well as federal, provincial/state and local building codes and regulations (www.bainultra.com/documentation/documentation).

Approx. shipping weight	153 lbs		
Turbine power	550 W		
Air heater	600 W		
WARRANTY			
Controls-LED-Geysair*	5 years		
Bath & turbine*	20 years		

* Some restrictions apply | www.bainultra.com/warranty





The specifications shown indicate the outer edge dimension and the inside bathing capacity dimension measured at air jets' height. The manufacturer accepts a 1/4" [0.64 cm] variance. There are variations on each product and specifications are subject to change as we improve upon our product as required. The dimensions needed for site preparation and structure building will differ. BainUltra® assumes no responsibility for preparatory work done prior to the product being on site.