ORIGAMI 7242 ORIGINAL SERIES

72" x 42" x 22"

The traditional Japanese art of folding paper into symbolic shapes is the inspiration behind the Origami Collection, which stands out for its clean lines and versatility.



DESCRIPTION	тми	TUB
5" deck	BOOVRI00T-XX	BOOVRI00N-XX
2" deck	BOOVRI20T-XX	BOOVRI20N-XX
Slim deck	BOOVRI10T-XX	BOOVRI10N-XX

THERMOMASSEUR (TMU) Hydro-thermo massage • Air jet system	\$
Jets	44
1 heated backrest	Included
MiaPlus® Control	Included
BU-Touch Control Application BUTOUCH NEW	\$
Geysair®	Included
AromaCloud®* BAROMAC	\$
Illuzio Chromatherapy BCHRO6	\$
2 nd heated backrest (WTS-1 zone) BSHB	\$

TUB Soaker	\$
AromaCloud®* BAROMAC	\$
Illuzio Chromatherapy BCHRO6	\$
WarmTouchShell® BWTS	\$
DOT control	Included with therapy
2 nd WarmTouchShell® BWTS2	\$

FEATURES	5				
Installation	type	Drop-in: 1/2", 2" & 5" Undermount & Alcove (3 walls): 2"			
No. of bath	iers	* *	Imp. gallo	ns	60
US gallons		72			
STANDAR	D COLOR				
White 01	Biscuit 02				Included

OPTIONS (UPCHARGE APPLICABLE)		
FINISH		
UltraVelour Matte Finish (White only) BVEL		\$
WASTE & OVERFLOW	16" x 35" BOVER16-XX	INTE- GRATED BOVERIN-XX
Chrome 07	\$	\$
White 01, Biscuit 02	\$	\$
Brushed Nickel 09, Polished Nickel 10	\$	\$
Oil-rubbed Bronze 11	\$	N/A
Black Chrome 12, Matte Black 19, Satin Brass 18	N/A	\$
SKIRT (2" lip only)	MULTIFIT BSMUL-XX	SJ-1 BSJ1-XX
White 01, Biscuit 02	\$	\$
TILE FLANGE (with 2" lip only) (specify front o	r back)	
Ordered with bath (not installed) BTILEN		\$
Factory-installed. Front BTILEF, Back BTILEB, Special installation BTILEO		\$
IF REQUIRED BY CONSTRUCTION CODE		
Brass waste & overflow kit** BDRCOB		\$
Brass waste kit** BDRCB		\$
16" x 35" Cable driven brass waste & overflow kit BOVERBR-XX		\$


Don't forget to indicate the deck height (1/2", 2" or 5").


Slim deck are available for Drop-in installation only.

* The AromaCloud® is built into the deck (factory installed).

** When ordered with integrated waste & overflow.

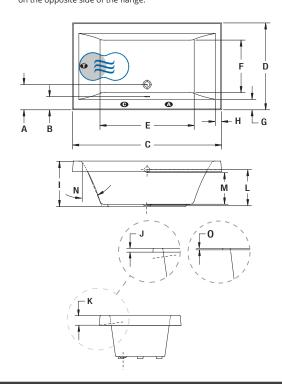
TOTAL PRICE





INSTALLATION

When tile flange is added, the AromaCloud® will automatically be installed on the opposite side of the flange.



LETTER	DESCRIPTION	MEASURE
Α	Outside edge to center drain	12 1/4"
В	Outside edge to overflow	5 3/8"
с	Total length (with 1/2" deck height) Total length (with 2" deck height) Total length (with 5" deck height)	71 1/4" 71 5/8" 72 1/8"
D	Total width (with 1/2" deck height) Total width (with 2" deck height) Total width (with 5" deck height)	41 1/4" 41 5/8" 42 1/8"
E	Bathing well length	45"
F	Bathing well width	26 1/4"
G	Deck width	5 3/8"
н	Deck width at backrest ends	3"
ı	Height from bottom of bath to top deck	22"
J	Height from bottom of lip to top deck	2"
К	Height from bottom of lip to top deck	5"
L	Height from drain to center of overflow	17 1/8"
М	Maximum water level	16"
N	Slope of backrests	24°
0	Height from bottom of lip to top deck	1/2"

- ⚠ AromaCloud® position
- © Control position when factory-installed (Mia® or DOT)
- Turbine position (TMU)
- Indicates heated backrest (TMU)
- Indicates WarmTouchShell® position (TUB)

Hot water supply required Should be 70% of water capacity of TUB or greater.	
Access to the pump must be at least 18" x 22". Standard connection is 20 A. 120 V, 60 hz, line with a Ground-Fault Circuit Interrupter (GFCI). For any additional option, a second line needed 15 A. 120 V, 60 hz, dedicated line with a GFCI. Air vent necessary: 2" x 4" minimum.	
Others	The GEYSAIR must always be accessible and connected to the hot water supply (provide access) Optional tile flange with 2" lip height only (specify front or back).

Cutting template	# 90000052
Approx. shipping weight	140 lbs
Turbine power	550 W
Air heater	600 W
WARRANTY	
Controls-LED-Geysair*	5 years
Bath & turbine*	20 years

 $[\]mbox{*}$ Some restrictions apply | www.bainultra.com/warranty





The specifications shown indicate the outer edge dimension and the inside bathing capacity dimension measured at air jets' height. The manufacturer accepts a 1/4" [0.64 cm] variance. There are variations on each product and specifications are subject to change as we improve upon our product as required. The dimensions needed for site preparation and structure building will differ. BainUltra® assumes no responsibility for preparatory work done prior to the product being on site.