
## PRODUCT SHEET **TMU** 6060 60" x 60" x 21"



| THERMOMASSEUR® BATH | \$  |
|---------------------|-----|
| THERMASENS® BATH    | N/A |
| тив                 | N/A |

| THERMOMASSEUR (TMU)                                   |          |  |
|---|----------|--|
| Jets  | 58       |  |
| 1 heated backrest                                     | included |  |
| 1 heated headrest                                     | included |  |
| MiaPlus® Control                                      | included |  |
| Geysair®  | \$       |  |
| AromaCloud®   | \$       |  |
| Chromatherapy - 3 LED                                 | \$       |  |
| 2 <sup>nd</sup> heated backrest (advanced technology) | \$       |  |

| FEATURES       |            |                   |                |
|----------------|------------|-------------------|----------------|
| Installation   |            | Dro               | p-in or Corner |
| No. of bathers | <b>*</b> * | Inverted V        | 2              |
| US gallons     | 67         | Armrests          | 2              |
| Imp. gallons   | 56         | Grab bars         | 2              |
| Raised seats   | 2          | Wood seat - shelf | included       |

### COLOR



| Optional<br>Black Sandbar | Gray          |    |                      | \$             |
|---------------------------|---------------|----|----------------------|----------------|
| CONTROL                   |               |    |                      |                |
| MiaMulti®                 |               |    |                      | \$             |
| SKIRT                     | SJ-3 TMU 6060 |    | ep with<br>1 insert) | (Without step) |
| Skirt                     |               | \$ |                      | \$             |
| Optional color            |               | \$ |                      | \$             |
| STEP (ALONE               | E)            |    |                      |                |
| With wood insert          |               |    |                      | \$             |
| Optional color            |               |    |                      | \$             |
| CLEAR ACRYLIC GRAB BARS   |               |    |                      |                |
|                           |               |    |                      |                |

OPTIONAL UPCHARGE APPLICABLE

COLOR

| STEP (ALONE)  |           |  |  |  |
|---|-----------|--|--|--|
| With wood insert                                    | \$        |  |  |  |
| Optional color                                      | \$        |  |  |  |
| CLEAR ACRYLIC GRAB BARS                             |           |  |  |  |
| With Chrome, Brass or Brushed nickel inserts        | \$        |  |  |  |
| WASTE & OVERFLOW                                    | 16″ X 35″ |  |  |  |
| Chrome  | \$        |  |  |  |
| White & Biscuit                                     | \$        |  |  |  |
| Brass   | \$        |  |  |  |
| Brushed nickel, Polished nickel & Oil-rubbed bronze | \$        |  |  |  |
| TILE FLANGE   |           |  |  |  |
| Ordered with bath, uninstalled                      | \$        |  |  |  |
| Factory-installed                                   | \$        |  |  |  |

DON'T FORGET THAT A STEP IS AVAILABLE TO COMPLETE THE ORDER.



| 1  | 800   | 463.2   | 2187  | 9 |
|----|-------|---------|-------|---|
| iı | nfo@t | bainult | ra.co | m |

# TMU 6060 60" X 60" X 21"

CUTTING TEMPLATE

# 90000027

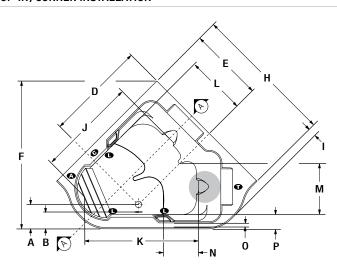
OTHERS

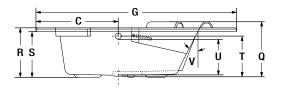
Optional tile flange. Overall dimensions are 62  $^{7\!/\!8''}$  X 62  $^{7\!/\!8''}$  (see drawing for details).

\$

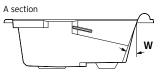
TOTAL PRICE

DROP-IN/CORNER INSTALLATION





| LETTER | DESCRIPTION                                | MEASURE    |
|--------|--|------------|
| Α      | Outside edge to center drain               | 12 3/8"    |
| в      | Outside edge to overflow                   | 6 1/2''    |
| С      | Sidecorner to center drain                 | 34 3/4"    |
| D      | Sidewall to center drain                   | 41"        |
| E      | Sidewall to center drain                   | 29 7/8''   |
| F      | Total length                               | 62"        |
| G      | Total width                                | 83 3/4"    |
| н      | Sidewall length                            | 59 3/4"    |
| I      | Lenght from sidecorner to front curve      | 3 1/8"     |
| J      | Bathing well length                        | 44"        |
| к      | Bathing well length                        | 50"        |
| L      | Bathing well width                         | 21 3/4"    |
| М      | Bathing well width                         | 19 1/4''   |
| N      | Raised seat length                         | 18 1/2"    |
| 0      | Deck width (narrowest point)               | 1 5/8"     |
| Р      | Deck width (widest point)                  | 6"         |
| Q      | Total height to headrest                   | 23 5/8'''' |
| R      | Height from bottom of tub to top deck      | 21"        |
| S      | Height from bottom of tub to bottom of lip | 19 1/2"    |
| т      | Height from drain to center of overflow    | 16 5/8"    |
| U      | Maximum water level                        | 15 1/8"    |
| v      | Slope of backrest                          | 30°        |
| w      | Slope of backrest                          | 23°        |



 Indicates turbine position (TMU)
Indicates control position when factory-installed
Indicates heated backrest (TMU) Indicates LED light position
Indicates AromaCloud position

#### **TECHNICAL SPECIFICATIONS**

| Hot water supply<br>required | Should be 70% of water capacity of tub or greater.  |  |
|------------------------------|---|--|
| Turbine                      | Access to the pump must be at least 18" X 22". <b>Standard connection is 20 A. 120 V, 60 hz</b> , dedicated line with a Ground-Fault Circuit Interrupter (GFCI). <b>For any additional option</b> , <b>a second line is needed 15 A. 120 V, 60 hz</b> , dedicated line with a GFCI. Air vent necessary: 2" X 4" minimum |  |

Our products must be installed by certified professionals only and according to our Owner's Manual as well as federal, provincial/state and local building codes and regulations (www.bainultra.com/documentation/documentation).

The specifications shown indicate the outer edge dimension and the inside bathing capacity dimension measured at air jets' height. The manufacturer accepts a 1/4" [0.64 cm] variance. There are variations on each product and specifications are subject to change as we improve upon our product as required. The dimensions needed for site preparation and structure building will differ. BainUltra® assumes no responsibility for preparatory work done prior to the product being on site.

| Approx. shipping weight | 191 lbs |
|-------------------------|---------|
| Turbine power           | 755 W   |
| Air heater              | 700 W   |

### WARRANTY

| Controls-LED-Geysair* | 5 years  |
|-----------------------|----------|
| Bath & turbine*       | 20 years |

\*Some restrictions apply | www.bainultra.com/warranty

